

10 - 40W 100V Line Column Speaker

Introduction

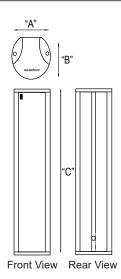
Built ruggedly with aluminum extruded housing and available in 3 power ratings of 10 / 20 and 40 100V line with two power tappings.

Suitable for classrooms, hyper markets, mosques, ballroom, factories, passenger terminals, exhibition areas etc.

Technical Specifications

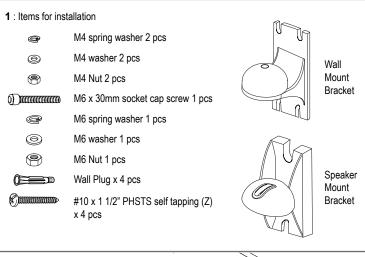
	CL902	CL904	CL908
Power rating	10W 100V	20W 100V	40W 100V
Speaker components	2 x 2"	4 x 2"	8 x 2"
Transformer tapping(100V)	6 / 10W	10 / 20W	30 / 40W
Primary impedance (Ohm)	1.6K / 1K	1K / 500	330 / 250
SPL descriptions	87 ± 3dB		88 ± 3dB
Frequency response	200 - 16 KHz	200 - 17 KHz	240 - 16 KHz
Dimension (WxHxD) (mm)	190 x 79 x 89	350 x 79 x 89	567 x 79 x 89
Material	Aluminum with powder epoxy metal grille		
Weight with bracket (kg)	1.1	1.5	2.5

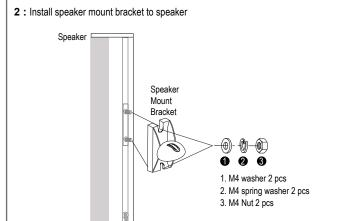
Physical Dimensions

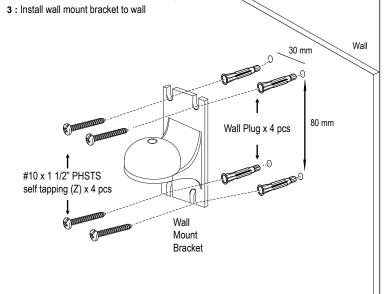


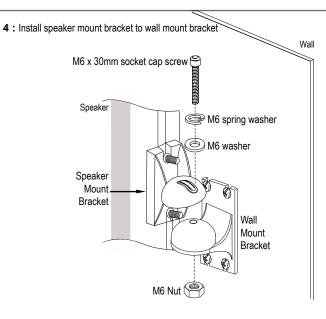
	CL902	CL904	CL908
"A"	79 mm		
"B"	89 mm		
"C"	190 mm	350 mm	567 mm

Guide to Installation



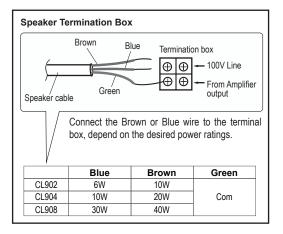




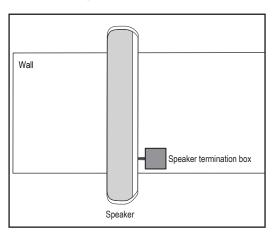


Guide to Installation (Con't)

5: Cable Termination



6: Installation Completed.



Speaker Angle and Direction Adjustment

The bracket of speaker are shown in the picture below:

The bracket is adjustable with some tilt and pan angle as shown to enable the speaker to point at desired direction.

